

Second Quarter 2024

Financial Results and Corporate Progress

July 2024

1 Click to add text

Forward-Looking Statements

This presentation and the accompanying oral commentary contain forward-looking statements that are based on our management's beliefs and assumptions and on information currently available to our management. Forward-looking statements are inherently subject to risks and uncertainties, some of which cannot be predicted or quantified. In some cases, you can identify forward-looking statements by terminology such as "may," "will," "should," "could," "expect," "plan," anticipate," "believe," "estimate," "predict," "intend," "potential," "would," "continue," "ongoing" or the negative of these terms or other comparable terminology. Forward-looking statements include all statements other than statements of historical fact contained in this presentation, including information concerning our future financial performance, including the sufficiency of our cash, cash equivalents and short-term investments to fund our operations, business plans and objectives, the anticipated gross proceeds of our private placement offering, timing and success of our commercialization and marketing efforts, timing and success of our planned nonclinical and clinical development activities, the results of any of our strategic collaborations, including the potential achievement of milestones and provision of royalty payments thereunder, timing and results of nonclinical studies and clinical trials, efficacy and safety profiles of our products and product candidates, the ability of OJEMDA™ (tovorafenib) to treat pediatric low-grade glioma (pLGG) or related indications, the potential therapeutic benefits and economic value of our products and product candidates, potential growth opportunities, competitive position, industry environment and potential market opportunities, our ability to protect intellectual property and the impact of global business or macroeconomic conditions, including as a result of inflation, changing interest rates, cybersecurity incidents, potential instability in the global banking system, uncertainty with respect to the fe

Forward-looking statements are subject to known and unknown risks, uncertainties, assumptions and other factors. It is not possible for our management to predict all risks, nor can we assess the impact of all factors on our business or the extent to which any factor, or combination of factors, may cause actual results to differ materially from those contained in any forward-looking statements we may make. These factors, together with those that are described under the heading "Risk Factors" contained in our most recent Quarterly Report on Form 10-Q filed with the Securities and Exchange Commission (SEC) and other documents we file from time to time with the SEC, may cause our actual results, performance or achievements to differ materially and adversely from those anticipated or implied by our forward-looking statements.

In addition, statements that "we believe" and similar statements reflect our beliefs and opinions on the relevant subject. These statements are based upon information available to us as of the date of this presentation, and although we believe such information forms a reasonable basis for such statements, such information may be limited or incomplete, and our statements should not be read to indicate that we have conducted a thorough inquiry into, or review of, all potentially available relevant information. These statements are inherently uncertain and investors are cautioned not to unduly rely upon these statements. Furthermore, if our forward-looking statements prove to be inaccurate, the inaccuracy may be material. In light of the significant uncertainties in these forward-looking statements, you should not regard these statements as a representation or warranty by us or any other person that we will achieve our objectives and plans in any specified time frame, or at all. We undertake no obligation to publicly update any forward-looking statements, whether as a result of new information, future events or otherwise, except as required by law.

This presentation also contains estimates and other statistical data made by independent parties and by us relating to market size and growth and other data about our industry. This data involves a number of assumptions and limitations, and you are cautioned not to give undue weight to such estimates. In addition, projections, assumptions and estimates of our future performance and the future performance of the markets in which we operate are necessarily subject to a high degree of uncertainty and risk.



Agenda & Day One Participants

Opening Remarks

Jeremy Bender (Chief Executive Officer)

OJEMDA™ (tovorafenib) Commercial Performance

Lauren Merendino (Chief Commercial Officer)

Portfolio Expansion & Updates

Sam Blackman (Co-Founder & Head of R&D)

Second Quarter 2024 Financial Performance

Charles York (Chief Operating Officer & Chief Financial Officer)

Q&A Session





Opening Remarks

Jeremy Bender

Chief Executive Officer

Executing On Our Priorities As A Commercial-Stage Company

OJEMDA Launch

Strong start with \$8.2M in net product revenue in the initial 8 weeks on market

Commercial Execution

Strong cadence of new patient starts and rapid transition of EAP patients, accompanied by broad reimbursement across payer types has set us on a solid trajectory

Pipeline Progress

Focused path to value creation, potential first-in-class DAY301 ADC targeting PTK7

Financial Position

Strong and durable financial position with \$361.9M in cash¹



Building a Sustainable Company with Durable Growth for the Near and Long Term



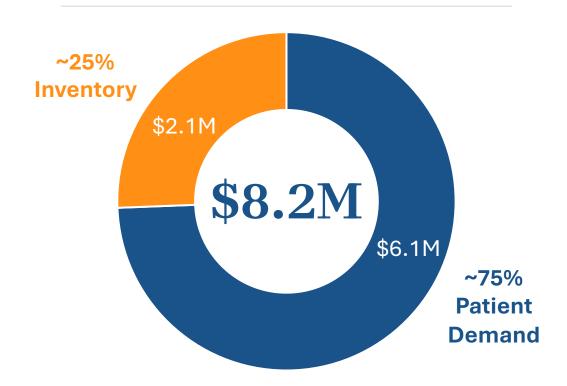
OJEMDA[™] (tovorafenib) Commercial Performance

Lauren Merendino

Chief Commercial Officer

Robust Q2 Performance Driven by Excellent Execution & Strong Patient Demand

Q2 OJEMDA Net Revenue



Launch Execution Excellence

Accelerated Customer Engagement

Live engagements with >90% of ~200 target accounts

High Pre-Launch Awareness

Awareness pre-launch paved the way for rapid uptake

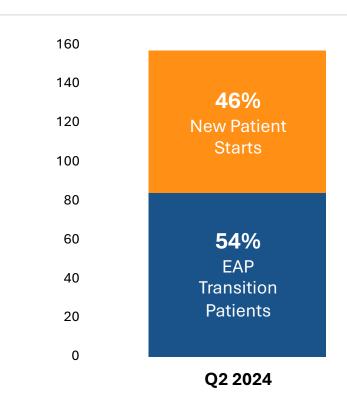
Payer Education

Engagement pre & post approval to educate on pLGG enabled early access



Patient Demand Driven By Both EAP Transition Patients and New Patient Starts

157 Patient Starts on OJEMDA in Q2 2024*





Strong new patient starts ramp, demonstrating underlying demand



Rapid transition of patients on Early Access Program (EAP) to commercial drug



Despite Limited Published Coverage To Date, Coverage Approval Rates are High Across both Commercial and Medicaid Payers

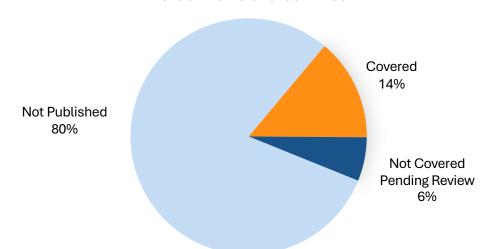
59% Commercial Patients

Payer Mix

38% Medicaid Patients

Commercial Reported Coverage¹

Percent of Covered Lives

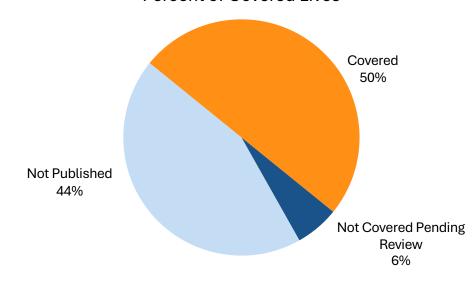


Despite Lower Reported Coverage³

>80% Patients Approved for Coverage,

Medicaid Reported Coverage²

Percent of Covered Lives



>70% Patients Approved for Coverage,
Despite Lower Reported Coverage ³



Well-Positioned For Commercial Execution And Sustained Growth

Continuing Launch Trajectory

Increase breadth & depth of prescribers

Establish OJEMDA in the 2nd line

Solidify payer coverage policies



Portfolio Expansion and Updates

Sam Blackman

Co-Founder & Head of R&D

DAY301: Next Generation ADC Targeting PTK7

PTK7: Clinically-Validated ADC Target

Anti-tumor activity of anti-PTK7 ADC demonstrated in Phase 1b trial of Pfizer / Abbvie's cofetuzumab pelidotin¹ DAY301: Potential First-in-Class Asset

Novel ADC active in preclinical models, designed to maximize therapeutic window

Substantial Development and Potential Commercial Opportunities for DAY301

High PTK7 expression in multiple adult and pediatric tumor histologies

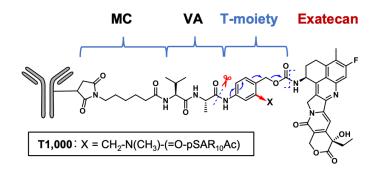
U.S. IND Cleared – Target First Patient Dosed in Q4 2024 / Q1 2025



DAY301: Potential First-In-Class Asset

DAY301 has been designed to maximize therapeutic index and overcome limitations of prior programs

DAY301



- Tumor regression at tolerable doses seen in multiple preclinical models
- Higher HNSTD in cyno toxicology studies; payload with known safety profile
- High cell permeability / bystander effect; low efflux (not a P-gp substrate)
- Novel, highly hydrophilic, cleavable linker
- Moderate-to-high affinity antibody with favorable stability and developability profile
- Drug-antibody-ratio (DAR) of 8, shown to be effective for other ADCs in solid tumors
- IP: Composition of Matter patent term expected to 2044, once issued



DAY301-001: Initial Phase 1/2a Clinical Trial Design

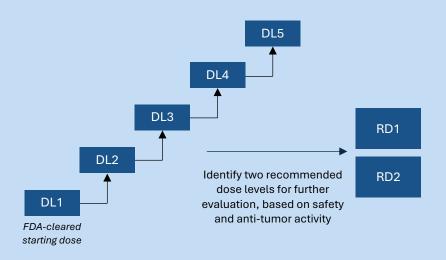
Key Design Elements

- BOIN design for efficiency of dose escalation
- Backfill active dose levels to generate additional safety data
- Enroll tumor types with known high PTK7 expression
- Advance two recommended dose levels to Phase 1b/2a
- Final dose optimization scheme and approval path pending discussions with FDA at end of dose escalation

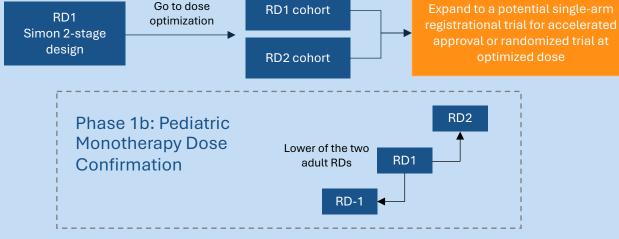
Adult & Pediatric Development

- Potential adult indications include platinum resistant ovarian cancer, squamous NSCLC, esophageal SCC, HNSCC, endometrial, and/or SCLC
 - Patients to be selected based on PTK7 expression clinical trial assay
- Pediatric dose confirmation and efficacy assessment to begin near/at the end of adult dose escalation
 - Initial target indications include neuroblastoma, osteosarcoma, rhabdomyosarcoma

Phase 1a: Monotherapy Dose Escalation



Phase 2a: Monotherapy Dose Expansion and Optimization





Our Pipeline

Product Candidate	Therapeutic Area	Preclinical	Phase 1	Phase 2	Phase 3/ Registrational	Approved
Tovorafenib Type II RAF Inhibitor OJEMDA brand name in	BRAF-altered Relapsed pLGG	FIREFLY-1 (pivotal F	hase 2)²			ojemda * (tovorafenib)
Ex-U.S. Rights ³ :	Frontline RAF-altered pLGG	FIREFLY-2 (pivotal F	Phase 3)			
DAY301 PTK7 Targeted ADC	Adult and pediatric solid tumors					
VRK1 Program VRK1 Inhibitor	Adult and pediatric cancers					





Second Quarter 2024 Financial Performance

Charles York

Chief Operating Officer and Chief Financial Officer

Second Quarter 2024 Financial Results

Financial Summary (\$ in millions)	Three Months Ended 6/30/24	Three Months Ended 6/30/23	Six Months Ended 6/30/24	Six Months Ended 6/30/23
OJEMDA Net Revenue	\$8.2	\$	\$8.2	\$
Cost of Sales	0.7		0.7	
Research and Development Expense ¹	92.1	32.2	132.3	60.0
Selling, General and Administrative Expense ²	30.2	17.1	56.8	35.1
Total Cost and Operating Expenses	123.0	49.3	189.8	95.1
Other Income ³	111.9	3.4	116.3	6.8
Income Tax Expense	1.5		1.5	
Net Loss	\$4.4	\$45.9	\$66.8	\$88.3
			6/30/24	6/30/23
Cash, cash equivalents and short-term investment	\$361.9	\$442.9		





Thank You

18 Click to add text Nasdaq: DAWN